Four Finger Arpeggio Fingerpicking Pattern:

Source: https://ukulelego.com

The easiest way to think of the four finger picking pattern is that each finger takes responsibility for a string.

Thumb gets the G string, index gets the C string, middle finger gets the E string and ring finger gets the A string.



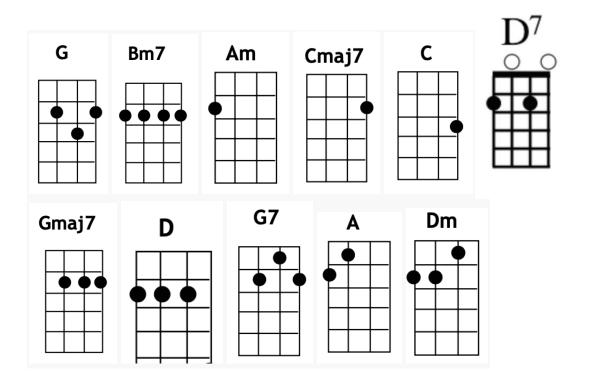
A good place to start with this one is simple to place your fingers on those strings and get comfortable with that position.

This will teach you where your fingers should be in order to pick this pattern.

The actual pattern here is very simple, knowing that each finger is sticking to the string it's been assigned to we're just going to pick thumb, index, middle, ring, middle, index.

That means we're picking the strings from the string closest to the ceiling as you hold the ukulele down to the string closest to the floor and then back up again.

If you're not used to using your ring finger much then this may take a little practice but it will develop with time.



"Good Night"
Lennon & McCartney

[G]Now it's [Bm7]time to [Am]say good [Cmaj7]night

[Bm7]Good [Am]night [C]Sleep [D7]tight

[G]Now the [Bm7]sun turns [Am]out his [Cmaj7]light

[Bm7]Good [Am]night [C]Sleep [D7]tight

[Gmaj7]Dream sweet [Am]dreams for [Gmaj7]me

[G]Dream sweet [C]dreams for [G]you.

[G]Close your [Bm7]eyes and [Am]I'll close [Cmaj7]mine

[Bm7]Good [Am]night [C]Sleep [D]tight

```
1st Time:
```

```
[G]Now the [Bm7]moon be[Am]gins to [Cmaj7]shine
[Bm7]Good [Am]night [C]Sleep [D]tight
[Gmaj7]Dream sweet [Am]dreams for [Gmaj7]me [Am]
[G]Dream sweet [C]dreams for [G]you.

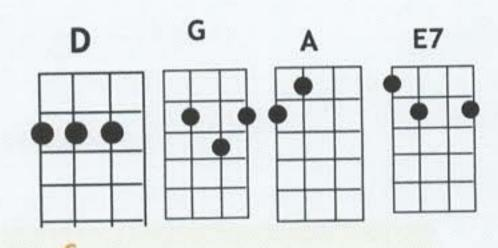
[Interlude]
G Am / A Dm / G7 C / D
```

Go back to the beginning. . .

2nd Time:

```
[G]Now the [Bm7]sun turns [Am]out his [Cmaj7]light
[Bm7]Good [Am]night [C]Sleep [D]tight
[Gmaj7]Dream sweet [Am]dreams for [Gmaj7]me [Am]
[G]Dream sweet [C]dreams for [G]you. [C]
```

Act Naturally
Vonie Morrison & Johnny Russell



G

They're gonna put me in the movies

They're gonna make a big star out of me

They'll make a film about a man that's sad and lonely

A

And all I gotta do is Act Naturally.

Well I bet you I'm gonna be a big star

A

D

T might win an Oscar You can never tel

I might win an Oscar You can never tell

The movies gonna make me a big star

'Cos I can play the part so well.

We'll make a film about a man that's sad and lonely

And begging down upon his bended knee

I'll play the part But I won't need rehearsin'

Cos all I gotta do is Act Naturally.

Well I bet you I'm gonna be a big star

A

I might win an Oscar You can never tell

A

The movies gonna make me a big star

E7

'Cos I can play the part so well.

Well I hope you come and see me in the movies

D

Then I know that you will plainly see

D

The biggest fool that ever hit the big time

A

And all I gotta do is Act Naturally.

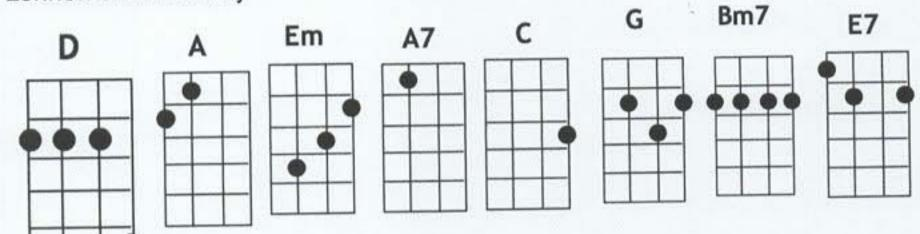
www.ukulele-tabs.com

Source: RGordon

Alternate Thumb Picking Pattern:

Note: The numbers are string numbers.

"With A Little Help From My Friends" Lennon & McCartney



Verse:

What would you do if I sang out of tune would you

A7

Stand up and walk out on me?

A

Em

Lend me your ears and I'll sing you a song and I'll

A7

D

try not to sing out of key. Oh..

Chorus:

What do I do when my love is away?

Does it worry you to be alone?

How do I feel by the end of the day?

Are you sad because you're on your own?

[Chorus]

D Bm7 E7 D C G

Do you need anybody? I need somebody to love. Could it Bm7 E7 D C G

be anybody? I want somebody to love.

Would you believe in a love at first sight?
Yes, I'm certain that it happens all the time
What do you see when you turn out the light?
I can't tell you, but I know it's mine

[Chorus]

D Bm7 E7 D C G
Do you need anybody? I need somebody to love. Could it
Bm7 E7 D C G
be anybody? I want somebody to love.

[Chorus]